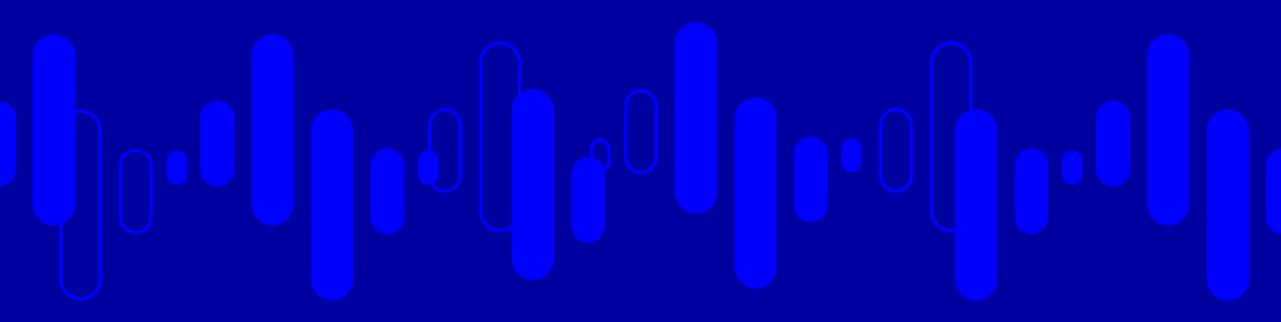


# **Table of contents**

1. Nordea covered bond issuance in brief 3 2. Nordea Kredit in brief 3. Cover pool key characteristics 4. Asset quality 11 5. Underwriting criteria 14 6. Covered bond framework 16 7. Macro 18 8. Contacts and links 22

# 1. Nordea covered bond issuance in brief



# Nordea covered bond operations

Q2 2020

Four aligned covered bond issuers with complementary roles	Nordea Eiendomskreditt	Nordea Hypotek	Nordea Kredit	Nordea Mortgage Bank
Legislation	Norwegian	Swedish	Danish	Finnish
Cover pool assets	Norwegian residential mortgages	Swedish residential mortgages primarily	Danish residential & commercial mortgages	Finnish residential mortgages primarily
Cover pool size	EUR 15.6bn (eq.)	EUR 55.2bn (eq.)	Balance principle	EUR 22.3bn
Covered bonds outstanding	EUR 12.4bn (eq.)	EUR 34.8bn (eq.)	EUR 55.6bn (eq.)*	EUR 19.8bn
OC	26%	58%	8.6%*	13%
Issuance currencies	NOK	SEK	DKK, EUR	EUR, GBP
Rating (Moody's / S&P)**	Aaa/ -	Aaa / -	- / AAA	Aaa / -

- Covered bonds are an integral part of Nordea's long term funding operations
- Issuance in Scandinavian and international currencies
- ECBC Covered Bond Label on all Nordea covered bond issuance





<sup>4 \*</sup>The figures for Nordea Kredit in this Investor Presentation only include capital centre 2 (CC2). Nordea Kredit no longer reports for CC1 (RO), as this capital centre only accounts for a minor part (<1%) of the outstanding volumes of loans and bonds.

# 2. Nordea Kredit in brief

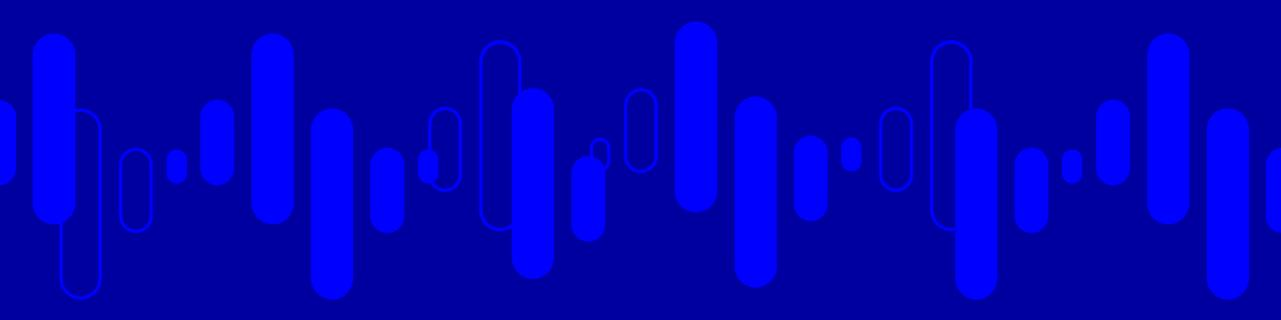


#### Nordea Kredit - in brief

#### Q2 2020

- 100% owned subsidiary of Nordea Bank Abp the largest Nordic financial institution
- Operates as a mortgage credit institution with the main purpose of granting mortgage credit loans funded by issuing covered bonds
- Founded in 1993 and supervised by the Danish FSA (DFSA, Finanstilsynet)
- Market share 14.0% of the Danish mortgage credit market
- All covered bonds are rated AAA by Standard & Poor's
- Dedicated liquidity line provided by Nordea Bank Abp to manage daily cash needs and ensure compliance with external and internal requirements regarding liquidity management
- Profit before tax H1 2020: DKK 750m
- Cost-income ratio H1 2020: 20.3%
- Capital ratio H1 2020 (of which Tier 1): 25%
- More information at nordeakredit.dk

# 3. Cover pool key characteristics

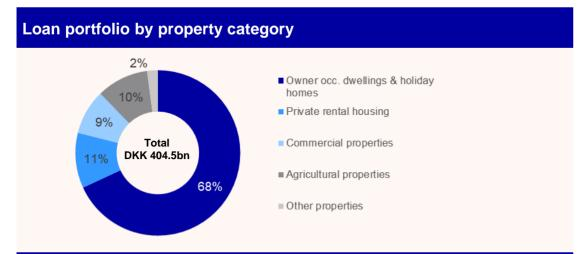


# **Cover pool key characteristics**

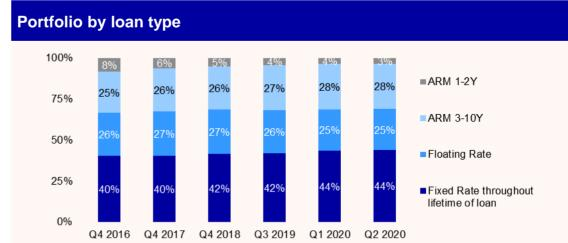
### Q2 2020

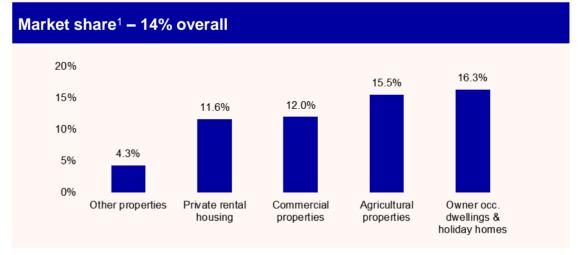
Outstanding covered bonds	EUR 55.6bn.	
Cover pool content	Mortgage credit loans secured by mainly residential property (total: EUR 60.3bn.)	
Geographic distribution	Throughout Denmark with concentration in urban areas	
Weighted average LTV	57.6%	
Average residential loan size	EUR 192,500	
Over collateralisation, OC	8.6%	
Rate type	Fixed rate 72.8%, Floating rate 27.3%	
Amortization	Interest only 46.5%, Amortizing 53.5%	
Substitute assets	EUR 6,010m.	
Pool type	Static	
Loans originated by	Nordea Kredit	

# Loan portfolio





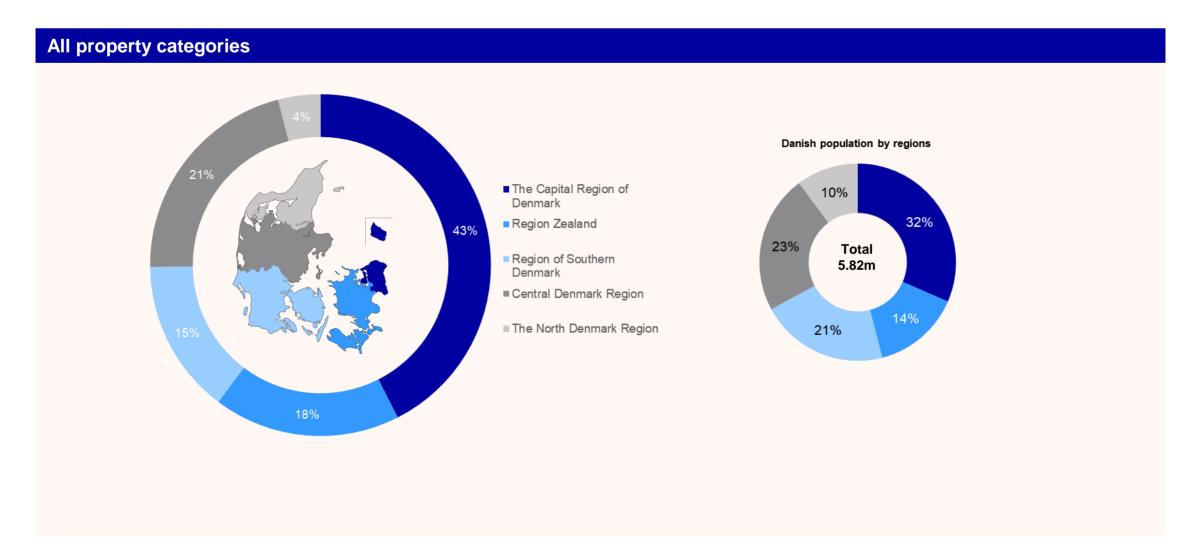





<sup>1)</sup> Market share of the Danish mortgage credit market



# Loan portfolio by regions



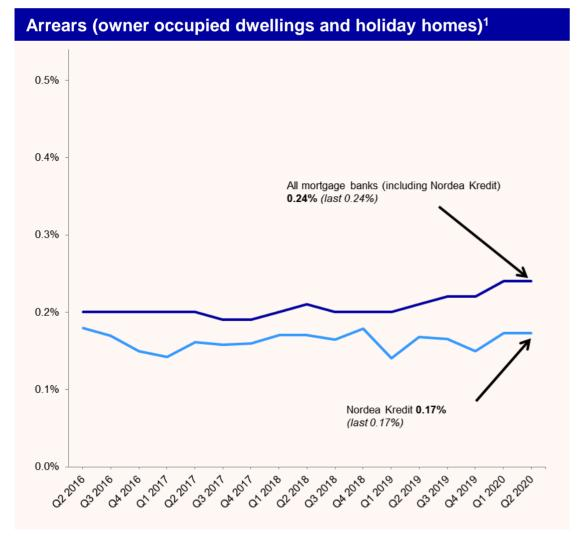
# 4. Asset quality

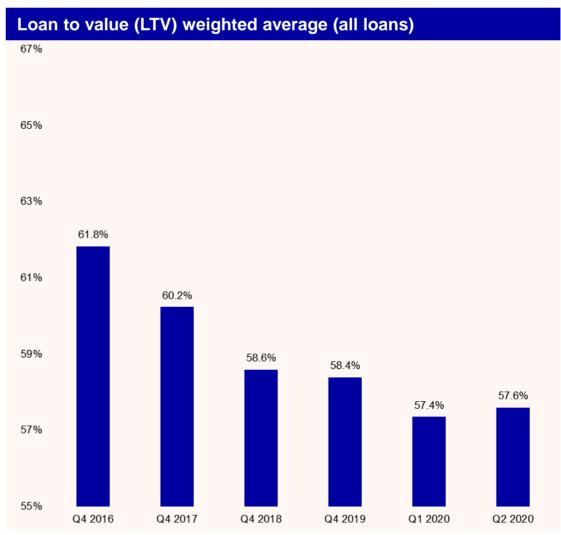


# Loan to value (LTV) – loans for residential and commercial properties Q2 2020

Loan type Weighted average LTV - indexed	Residential loa 60.8%	ins	Commerci 45.8	
LTV buckets	Nominal (DKKm)	% Loans	Nominal (DKKm)	% Loans
>0 - <=40 %	208,955	64.8%	63,008	73.4%
>40 - <=50 %	41,836	13.0%	11,483	13.4%
>50 - <=60 %	33,259	10.3%	7,335	8.5%
>60 - <=70 %	22,555	7.0%	2,542	3.0%
>70 - <=80 %	11,939	3.7%	810	0.9%
>80%	3,709	1.2%	652	0.8%
Total	322,253	100.0%	85,820	100.0%

# **Asset quality**





<sup>1)</sup> Arrears as a percentage of the Q1, 2020 scheduled payments – 3½ months after due date

# 5. Underwriting criteria



### **Underwriting criteria**

#### Q2 2020

#### Private households

- Behavioural score and individual credit assessment based on income information pay slips and recent tax statement
- Always household budget "before-after" (based on 30 years annuity and fixed interest rate)
  - In case of adjustable or floating interest rate additional stress test based on the variable interest rate + 1 percentage point currently at least 4% p.a.
  - LTV > 60 and LTI > 4 limit customer choice to
    - Fixed rate loans and
    - Amortising var. rate, fixed for min. 5 years
- · Individual valuation of the pledged property

#### Corporates, agriculture etc.

- Financial analysis of the customer with adjustments to market conditions
- · Verification of key ratios and other requirements in Nordea general real estate lending policy
- · Rating of the customer according to Nordea's in-house models
- Individual valuation of the pledged property
- Yearly repricing based on reassessment

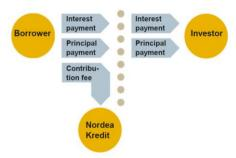
# 6. Covered bond framework



#### Danish covered bond framework

#### Q2 2020

- Legal framework
  - The Financial Business Act
  - The Mortgage-Credit Loans and Mortgage-Credit Bonds, etc. Act with several detailed executive orders
- Registration
  - An issuing institution is required to maintain a static cover pool
  - Mortgage deeds are registered in the Public Land Registry
- Limits on LTV ratios based on the value of the property at loan origination
  - 80% for housing loans (residential property)
  - 60% for commercial loans (legislative limit 70%)
  - Static cover pools issuer must provide supplementary capital if LTV-limits are breached
- Matching rules
  - Nordea Kredit complies with the strict balance principle utilising match funding, hence Nordea Kredit only has insignificant interest rate and foreign exchange risk
- Public supervision
  - The DFSA performs supervision and on site inspections on an ongoing basis



# 7. Macro



# Nordic economies - years before back to normal

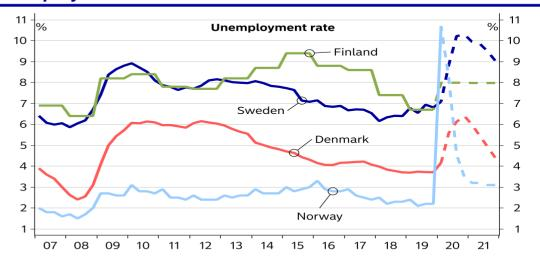
#### **GDP** development



#### **Comments**

- Lockdowns to halt the spread of Covid-19 have had enormous financial costs worldwide, and the Nordic economies are no exception.
- However, the Nordics are relatively well equipped to deal with the longterm consequences of the pandemic, thanks to solid public finances.
- In Sweden, the domestic economy is showing signs of resilience, while Finland's household consumption continues to recover. The Danish economy is in better shape now compared to past crises, and the interest rate has been a powerful tool in Norway.

#### **Unemployment rate**

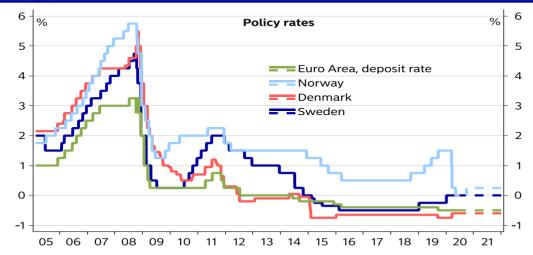


**GDP**, %, baseline scenarios (Nordea Markets)

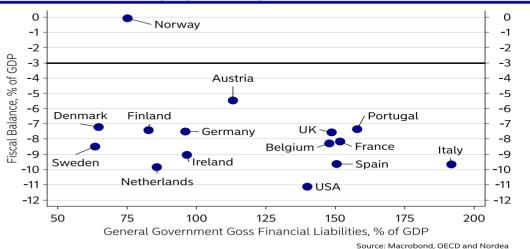
Country	2018	2019E	2020E	2021E
Denmark	2.4	2.4	-5.0	4.0
Finland	1.6	1.0	-7.0	4.0
Norway	2.2	2.3	-6.0	4.0
Sweden	2.3	1.3	-6.0	4.0

### Nordic rates - low for very long

#### **Policy rates**



#### Public balance/debt, %, of GDP, 2021E

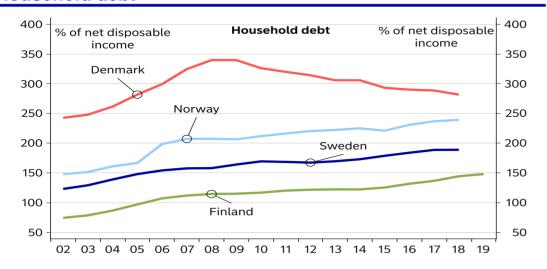


#### **Comments**

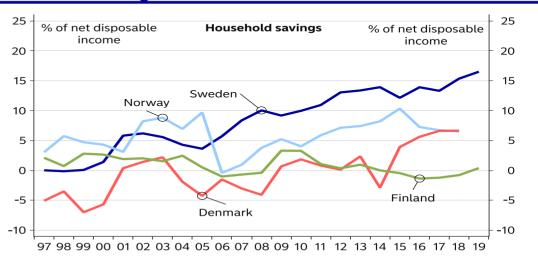
- Norway has seen three rate cuts totalling 150 bp in two months. Policy rates have been left unchanged in Sweden and the Euro Area while Denmark hiked
  the interest rate marginally due to technical reasons. Liquidity measures have been ramped up by all central banks, and the governments have launched
  large fiscal packages to cushion the fall. More relaxed macroprudential policy has been imposed as well, though e.g. a temporary pause of amortization
  rules in Sweden and reduced capital requirements for Finnish financial institutions. Monetary and fiscal policy will remain accommodative for a long time.
- The Riksbank and ECB have launched new large-scale asset purchase programmes (QE) as a response to the corona crisis. The ECB is expected to purchase financial assets to a corresponding 12 percent of Euro Area GDP this year, while the Riksbank's purchases amount to 8 percent of GDP. All together, global ultra-expansionary monetary policy has contributed to calming and stabilizing international markets amidst the crisis.
- Nordic public finances were in good shape prior to the crisis and governments stood ready to act swiftly. Lower revenue and increased spending will lead
  to large fiscal deficits this year, hence prompting governments debt/GDP ratios to balloon. However, Nordic public finances will remain in a favorable
  position and are well-equipped to handle the long-term consequences of the pandemic.

### Household debt remains high, but so are private and public savings

#### Household debt



#### **Household savings**

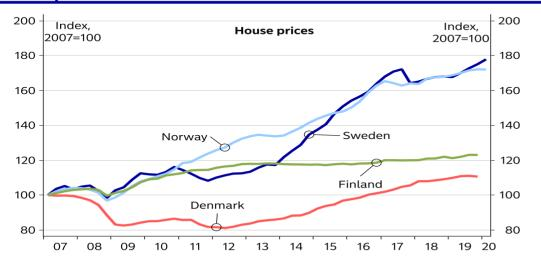


#### **Comments**

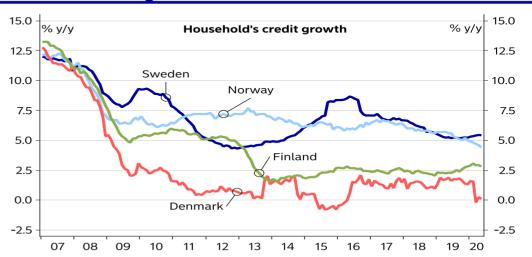
- Household debt is likely to level off in the coming year, in line with decelerating activity on the housing market. However, the debt ratio remains at elevated
  levels in all countries, supported by low interest rates. Uncertainty and higher unemployment will lead to increased precautionary savings, which is likely to
  dampen the economic recovery.
- Early labor market measures, automatic stabilizers and other measures to stimulate demand help to soften the blow on households. Robust public finances prior to the crisis increases the credibility of the measures and harsh fiscal tightening is neither needed in the short term nor expected, which is important for household's income expectations.

### House price development in the Nordics

#### **House prices**



#### Household credit growth



#### **Comments**

- Rising unemployment and high uncertainty will take its toll on the Nordic housing markets. Before the crisis, low interest rates kept the Nordic housing
  markets afloat and stable price increases were expected in the coming years. Low interest rates, accommodative central banks and reduced supply should
  limit the downside in the short term.
- If the economic outlook would worsen, key risks are found in the housing market as steep declines would cause severe stress in the financial system and result in long-term stagnation of the economy. Holiday homes are particularly price-sensitive but the negative effect is expected to be partly offset by increased demand as a result of changes in travel patterns.

# 8. Contacts & Links



### **Contacts**

If you have any questions, please feel free to contact:



#### Peter Brag

Senior Treasury Manager, Long Term Funding +45 3333 1663 Peter.brag@nordea.com



# Lau Kingo

Chief Treasury Manager, Long Term Funding +45 3333 1751 Lau.kingo@nordea.com

#### Links to more information

#### Nordea Kredit

- Nordea Kredit <u>ECBC harmonised transparency templates</u>. Link: https://www.nordea.com/en/investor-relations/reports-and-presentations/bonds/nordea-kredit-covered-bonds/
- Nordea Kredit <u>financial reports</u>.
   Link: https://www.nordea.com/en/investor-relations/reports-and-presentations/subsidiary-reports/nordeas-danish-subsidiary-reports/

#### Legislation

- Danish mortgage financing is supervised by <u>the DFSA</u> (Finanstilsynet).
   Link: https://finanstilsynet.dk/en
- Relevant legislation can be found in English at the DFSA's English website.
   Link: https://finanstilsynet.dk/en/Lovgivning
- All mortgage bank legislation can be found in Danish at the DFSA's Danish website.

Link: http://finanstilsynet.dk/da/Lovgivning/Lovsamling